

JAPANESE YEN - CHICAGO MERCANTILE EXCHANGE

Code-097741

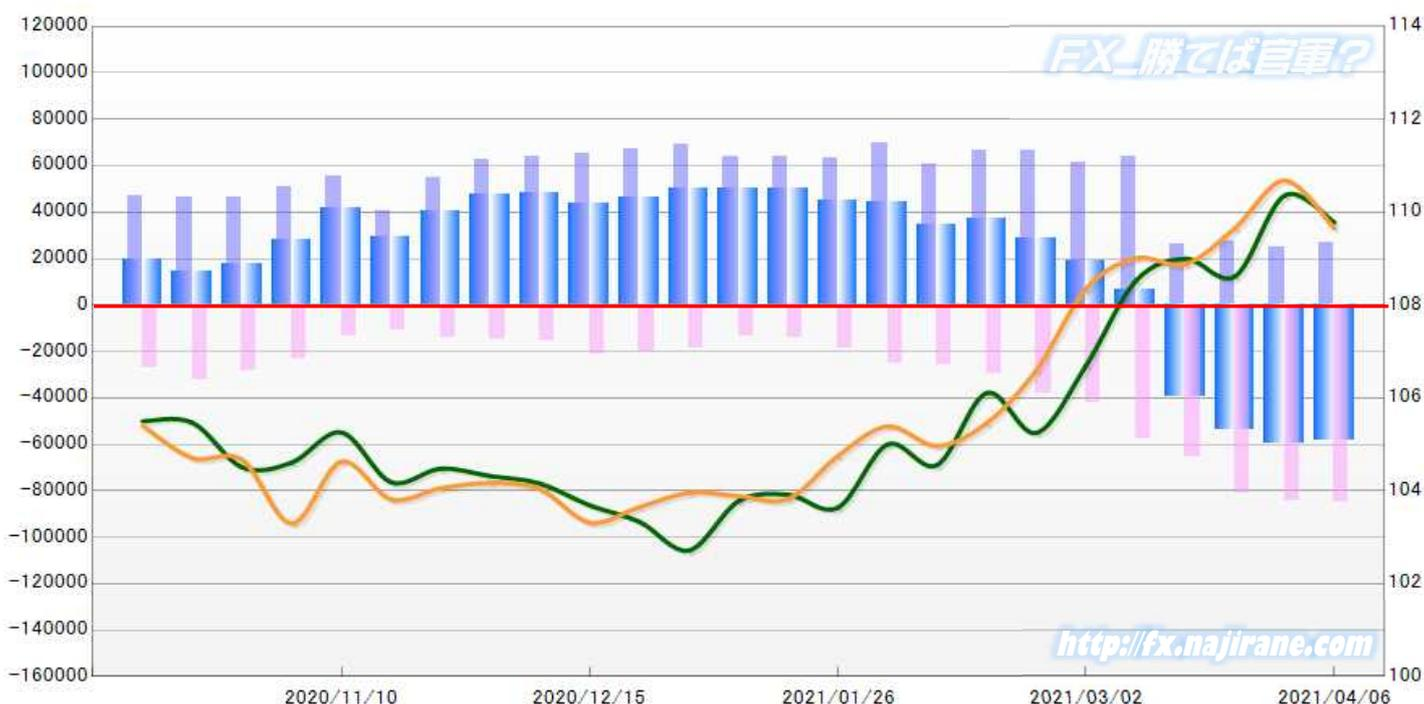
2020/10/06 ~ 2021/04/06

2021/04/09 NYクローズ時公表値

Report_Date	Non Commercial Positions												火曜日 引け値	金曜日 引け値
	Long	増減	増減(%)	Short	増減	増減(%)	売り越し	増減	増減(%)	売買計	増減	増減(%)		
2021/04/06	26794	2070	8.4%	84783	578	0.7%	57989	-1492	-2.5%	111577	2648	2.4%	109.78	109.65
2021/03/30	24724	-2800	-10.2%	84205	3156	3.9%	59481	5956	11.1%	108929	356	0.3%	110.36	110.68
2021/03/23	27524	1521	5.8%	81049	15678	24.0%	53525	14157	36.0%	108573	17199	18.8%	108.62	109.66
2021/03/16	26003	-38024	-59.4%	65371	7858	13.7%	39368	-45882	-704.4%	91374	-30166	-24.8%	109.00	108.88
2021/03/09	64027	2768	4.5%	57513	15524	37.0%	-6514	-12756	-66.2%	121540	18292	17.7%	108.52	109.01
2021/03/02	61259	-5411	-8.1%	41989	3941	10.4%	-19270	-9352	-32.7%	103248	-1470	-1.4%	106.70	108.35
2021/02/23	66670	-62	-0.1%	38048	8498	28.8%	-28622	-8560	-23.0%	104718	8436	8.8%	105.25	106.60
2021/02/16	66732	6013	9.9%	29550	3449	13.2%	-37182	2564	7.4%	96282	9462	10.9%	106.11	105.46
2021/02/09	60719	-8883	-12.8%	26101	1128	4.5%	-34618	-10011	-22.4%	86820	-7755	-8.2%	104.56	104.97
2021/02/02	69602	6139	9.7%	24973	6502	35.2%	-44629	-363	-0.8%	94575	12641	15.4%	105.00	105.39
2021/01/26	63463	-680	-1.1%	18471	4342	30.7%	-44992	-5022	-10.0%	81934	3662	4.7%	103.64	104.75
2021/01/19	64143	286	0.4%	14129	792	5.9%	-50014	-506	-1.0%	78272	1078	1.4%	103.92	103.83
2021/01/12	63857	-5306	-7.7%	13337	-5636	-29.7%	-50520	330	0.7%	77194	-10942	-12.4%	103.78	103.89
2021/01/05	69163	2193	3.3%	18973	-1904	-9.1%	-50190	4097	8.9%	88136	289	0.3%	102.72	103.96
2020/12/21	66970	1594	2.4%	20877	-536	-2.5%	-46093	2130	4.8%	87847	1058	1.2%	103.34	103.65
2020/12/15	65376	1791	2.8%	21413	5994	38.9%	-43963	-4203	-8.7%	86789	7785	9.9%	103.69	103.32
2020/12/08	63585	1136	1.8%	15419	473	3.2%	-48166	663	1.4%	79004	1609	2.1%	104.16	104.04
2020/12/01	62449	7977	14.6%	14946	716	5.0%	-47503	7261	18.0%	77395	8693	12.7%	104.32	104.17
2020/11/24	54472	14159	35.1%	14230	3584	33.7%	-40242	10575	35.6%	68702	17743	34.8%	104.48	104.06
2020/11/17	40313	-15331	-27.6%	10646	-3104	-22.6%	-29667	-12227	-29.2%	50959	-18435	-26.6%	104.19	103.82
2020/11/10	55644	4632	9.1%	13750	-9164	-40.0%	-41894	13796	49.1%	69394	-4532	-6.1%	105.26	104.63
2020/11/03	51012	4881	10.6%	22914	-5324	-18.9%	-28098	10205	57.0%	73926	-443	-0.6%	104.61	103.30
2020/10/27	46131	-393	-0.8%	28238	-4103	-12.7%	-17893	3710	26.2%	74369	-4496	-5.7%	104.51	104.67
2020/10/20	46524	-721	-1.5%	32341	5072	18.6%	-14183	-5793	-29.0%	78865	4351	5.8%	105.47	104.71
2020/10/13	47245	1466	3.2%	27269	2592	10.5%	-19976	-1126	-5.3%	74514	4058	5.8%	105.50	105.40
2020/10/06	45779			24677			-21102			70456			105.63	105.61

JAPANESE YEN - CHICAGO MERCANTILE EXCHANGE  
FUTURES ONLY POSITIONS

— 金曜終値 — 火曜終値 — Short枚数 — Long枚数 ■ 売り越し or 買い越し枚数



FX勝てば言軍?

http://fx.najirane.com

**EURO FX - CHICAGO MERCANTILE EXCHANGE**

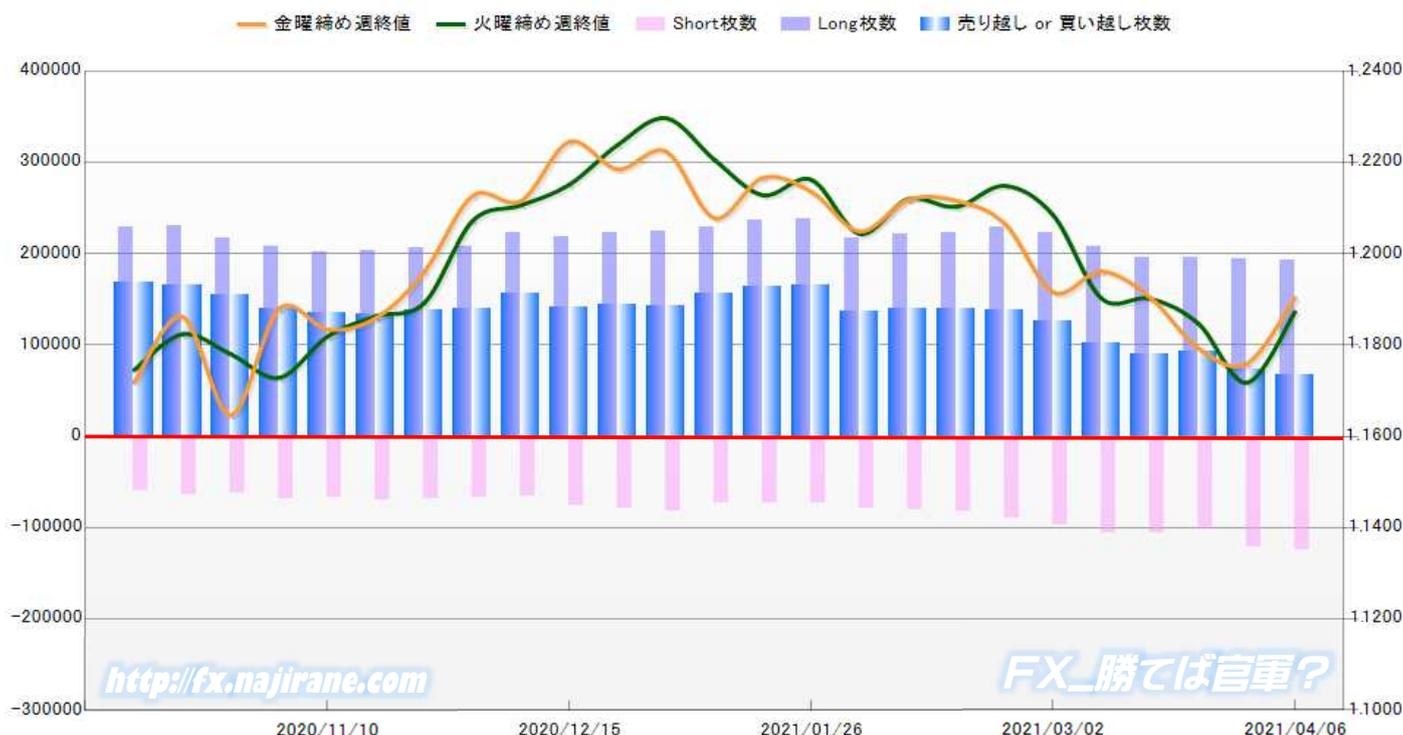
Code-099741

2020/10/06 ~ 2021/04/06

2021/04/09 NYクローズ時公表値

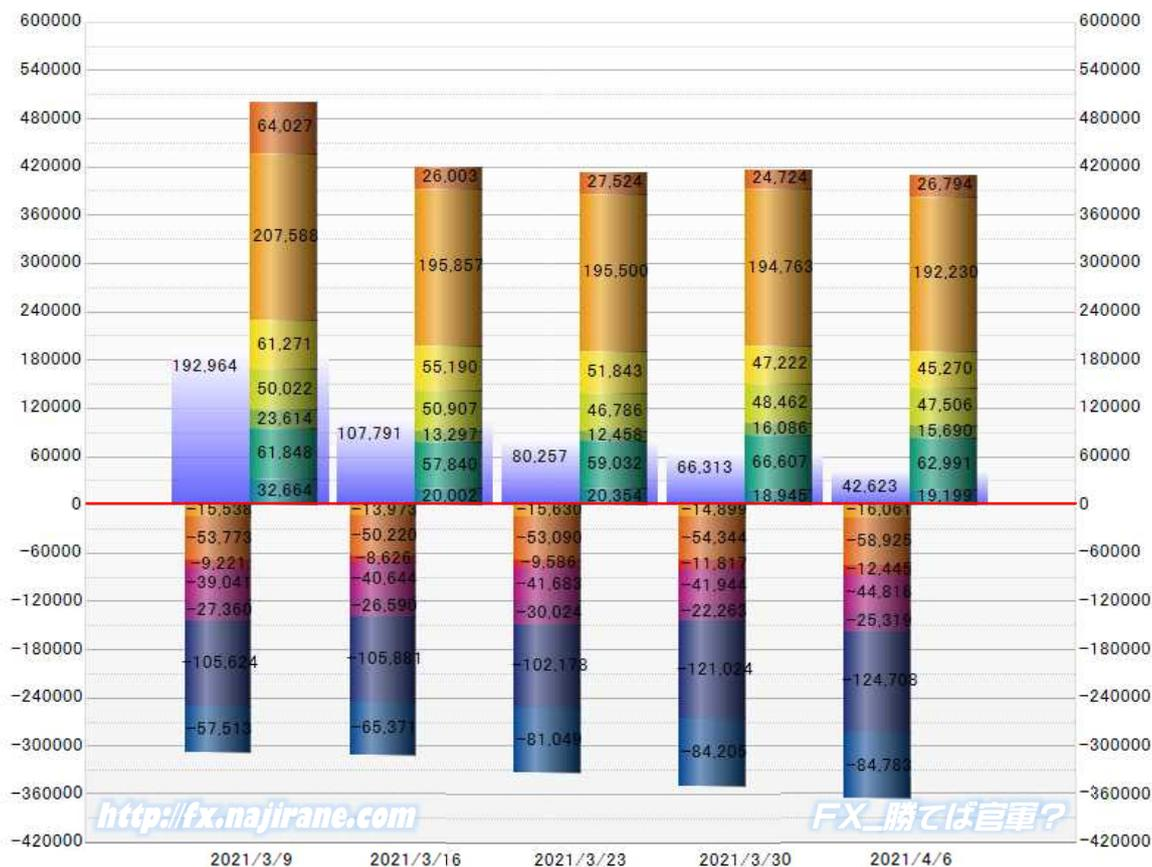
Report_Date	Non Commercial Positions											火曜日 引け値	金曜日 引け値	
	Long	増減		Short	増減		売り越し	増減		売買計	増減			
2021/04/06	192230	-2533	-1.3%	124708	3684	3.0%	-67522	-6217	-8.4%	316938	1151	0.4%	1.1872	1.1903
2021/03/30	194763	-737	-0.4%	121024	18846	18.4%	-73739	-19583	-21.0%	315787	18109	6.1%	1.1718	1.1759
2021/03/23	195500	-357	-0.2%	102178	-3703	-3.5%	-93322	3346	3.7%	297678	-4060	-1.3%	1.1847	1.1793
2021/03/16	195857	-11731	-5.7%	105881	257	0.2%	-89976	-11988	-11.8%	301738	-11474	-3.7%	1.1902	1.1905
2021/03/09	207588	-15067	-6.8%	105624	8957	9.3%	-101964	-24024	-19.1%	313212	-6110	-1.9%	1.1902	1.1961
2021/03/02	222655	-5846	-2.6%	96667	6531	7.2%	-125988	-12377	-8.9%	319322	685	0.2%	1.2084	1.1916
2021/02/23	228501	5606	2.5%	90136	7247	8.7%	-138365	-1641	-1.2%	318637	12853	4.2%	1.2149	1.2066
2021/02/16	222895	1952	0.9%	82889	2168	2.7%	-140006	-216	-0.2%	305784	4120	1.4%	1.2103	1.2116
2021/02/09	220943	4056	1.9%	80721	837	1.0%	-140222	3219	2.3%	301664	4893	1.6%	1.2120	1.2118
2021/02/02	216887	-21212	-8.9%	79884	7129	9.8%	-137003	-28341	-17.1%	296771	-14083	-4.5%	1.2044	1.2049
2021/01/26	238099	1566	0.7%	72755	-312	-0.4%	-165344	1878	1.1%	310854	1254	0.4%	1.2162	1.2136
2021/01/19	236533	7776	3.4%	73067	200	0.3%	-163466	7576	4.9%	309600	7976	2.6%	1.2128	1.2166
2021/01/12	228757	3925	1.7%	72867	-8974	-11.0%	-155890	12899	9.0%	301624	-5049	-1.6%	1.2206	1.2078
2021/01/05	224832	2389	1.1%	81841	3300	4.2%	-142991	-911	-0.6%	306673	5689	1.9%	1.2297	1.2224
2020/12/21	222443	3733	1.7%	78541	1664	2.2%	-143902	2069	1.5%	300984	5397	1.8%	1.2239	1.2185
2020/12/15	218710	-3811	-1.7%	76877	10785	16.3%	-141833	-14596	-9.3%	295587	6974	2.4%	1.2151	1.2245
2020/12/08	222521	15219	7.3%	66092	-1316	-2.0%	-156429	16535	11.8%	288613	13903	5.1%	1.2106	1.2116
2020/12/01	207302	948	0.5%	67408	-696	-1.0%	-139894	1644	1.2%	274710	252	0.1%	1.2072	1.2127
2020/11/24	206354	2803	1.4%	68104	-1487	-2.1%	-138250	4290	3.2%	274458	1316	0.5%	1.1892	1.1961
2020/11/17	203551	1177	0.6%	69591	2504	3.7%	-133960	-1327	-1.0%	273142	3681	1.4%	1.1863	1.1859
2020/11/10	202374	-5863	-2.8%	67087	-801	-1.2%	-135287	-5062	-3.6%	269461	-6664	-2.4%	1.1819	1.1834
2020/11/03	208237	-9206	-4.2%	67888	6000	9.7%	-140349	-15206	-9.8%	276125	-3206	-1.1%	1.1728	1.1880
2020/10/27	217443	-12435	-5.4%	61888	-2047	-3.2%	-155555	-10388	-6.3%	279331	-14482	-4.9%	1.1780	1.1647
2020/10/20	229878	1583	0.7%	63935	4277	7.2%	-165943	-2694	-1.6%	293813	5860	2.0%	1.1824	1.1863
2020/10/13	228295	-3074	-1.3%	59658	2597	4.6%	-168637	-5671	-3.3%	287953	-477	-0.2%	1.1745	1.1718
2020/10/06	231369			57061			-174308			288430			1.1733	1.1824

**EURO FX - CHICAGO MERCANTILE EXCHANGE  
FUTURES ONLY POSITIONS**



	2021/03/09			2021/03/16			2021/03/23			2021/03/30			2021/04/06		
	Long	Short	売り越し	Long	Short	売り越し	Long	Short	売り越し	Long	Short	売り越し	Long	Short	売り越し
JPY	64027	57513	-6514	26003	65371	39368	27524	81049	53525	24724	84205	59481	26794	84783	57989
	前週比 枚数増減 (枚)			-38024	7858	45882	1521	15678	14157	-2800	3156	5956	2070	578	-1492
	前週比 枚数増減 (%)			-59.4%	13.7%	704.4%	5.8%	24.0%	36.0%	-10.2%	3.9%	11.1%	8.4%	0.7%	-2.5%
EUR	207588	105624	-101964	195857	105881	-89976	195500	102178	-93322	194763	121024	-73739	192230	124708	-67522
	前週比 枚数増減 (枚)			-11731	257	-11988	-357	-3703	3346	-737	18846	-19583	-2533	3684	-6217
	前週比 枚数増減 (%)			-5.7%	0.2%	-11.8%	-0.2%	-3.5%	3.7%	-0.4%	18.4%	-21.0%	-1.3%	3.0%	-8.4%
GBP	61271	27360	-33911	55190	26590	-28600	51843	30024	-21819	47222	22263	-24959	45270	25319	-19951
	前週比 枚数増減 (枚)			-6081	-770	-5311	-3347	3434	-6781	-4621	-7761	3140	-1952	3056	-5008
	前週比 枚数増減 (%)			-9.9%	-2.8%	-15.7%	-6.1%	12.9%	-23.7%	-8.9%	-25.8%	14.4%	-4.1%	13.7%	-20.1%
AUD	61848	53773	-8075	57840	50220	-7620	59032	53090	-5942	66607	54344	-12263	62991	58925	-4066
	前週比 枚数増減 (枚)			-4008	-3553	-455	1192	2870	-1678	7575	1254	6321	-3616	4581	-8197
	前週比 枚数増減 (%)			-6.5%	-6.6%	-5.6%	2.1%	5.7%	-22.0%	12.8%	2.4%	106.4%	-5.4%	8.4%	-66.8%
CAD	50022	39041	-10981	50907	40644	-10263	46786	41683	-5103	48462	41944	-6518	47506	44816	-2690
	前週比 枚数増減 (枚)			885	1603	-718	-4121	1039	-5160	1676	261	1415	-956	2872	-3828
	前週比 枚数増減 (%)			1.8%	4.1%	-6.5%	-8.1%	2.6%	-50.3%	3.6%	0.6%	27.7%	-2.0%	6.8%	-58.7%
CHF	23614	9221	-14393	13297	8626	-4671	12458	9586	-2872	16086	11817	-4269	15690	12445	-3245
	前週比 枚数増減 (枚)			-10317	-595	-9722	-839	960	-1799	3628	2231	1397	-396	628	-1024
	前週比 枚数増減 (%)			-43.7%	-6.5%	-67.5%	-6.3%	11.1%	-38.5%	29.1%	23.3%	48.6%	-2.5%	5.3%	-24.0%
NZD	32664	15538	-17126	20002	13973	-6029	20354	15630	-4724	18945	14899	-4046	19199	16061	-3138
	前週比 枚数増減 (枚)			-12662	-1565	-11097	352	1657	-1305	-1409	-731	-678	254	1162	-908
	前週比 枚数増減 (%)			-38.8%	-10.1%	-64.8%	1.8%	11.9%	-21.6%	-6.9%	-4.7%	-14.4%	1.3%	7.8%	-22.4%
MXN	50349	48497	-1852	40137	69594	29457	52412	73306	20894	58089	73202	15113	57610	70752	13142
	前週比 枚数増減 (枚)			-10212	21097	31309	12275	3712	-8563	5677	-104	-5781	-479	-2450	-1971
	前週比 枚数増減 (%)			-20.3%	43.5%	1690.6%	30.6%	5.3%	-29.1%	10.8%	-0.1%	-27.7%	-0.8%	-3.3%	-13.0%
Total All 8	551383	356567	-194816	459233	380899	-78334	465909	406546	-59363	474898	423698	-51200	467290	437809	-29481
	前週比 枚数増減 (枚)			-92150	24332	-116482	6676	25647	-18971	8989	17152	-8163	-7608	14111	-21719
	前週比 枚数増減 (%)			-16.7%	6.8%	-59.8%	1.5%	6.7%	-24.2%	1.9%	4.2%	-13.8%	-1.6%	3.3%	-42.4%
Total 7 (MXN除く)	501034	308070	-192964	419096	311305	-107791	413497	333240	-80257	416809	350496	-66313	409680	367057	-42623
	前週比 枚数増減 (枚)			-81938	3235	-85173	-5599	21935	-27534	3312	17256	-13944	-7129	16561	-23690
	前週比 枚数増減 (%)			-16.4%	1.1%	-44.1%	-1.3%	7.0%	-25.5%	0.8%	5.2%	-17.4%	-1.7%	4.7%	-35.7%

### 直近5週 CFTC IMM主要7通貨の構成



<http://fx.najirane.com>

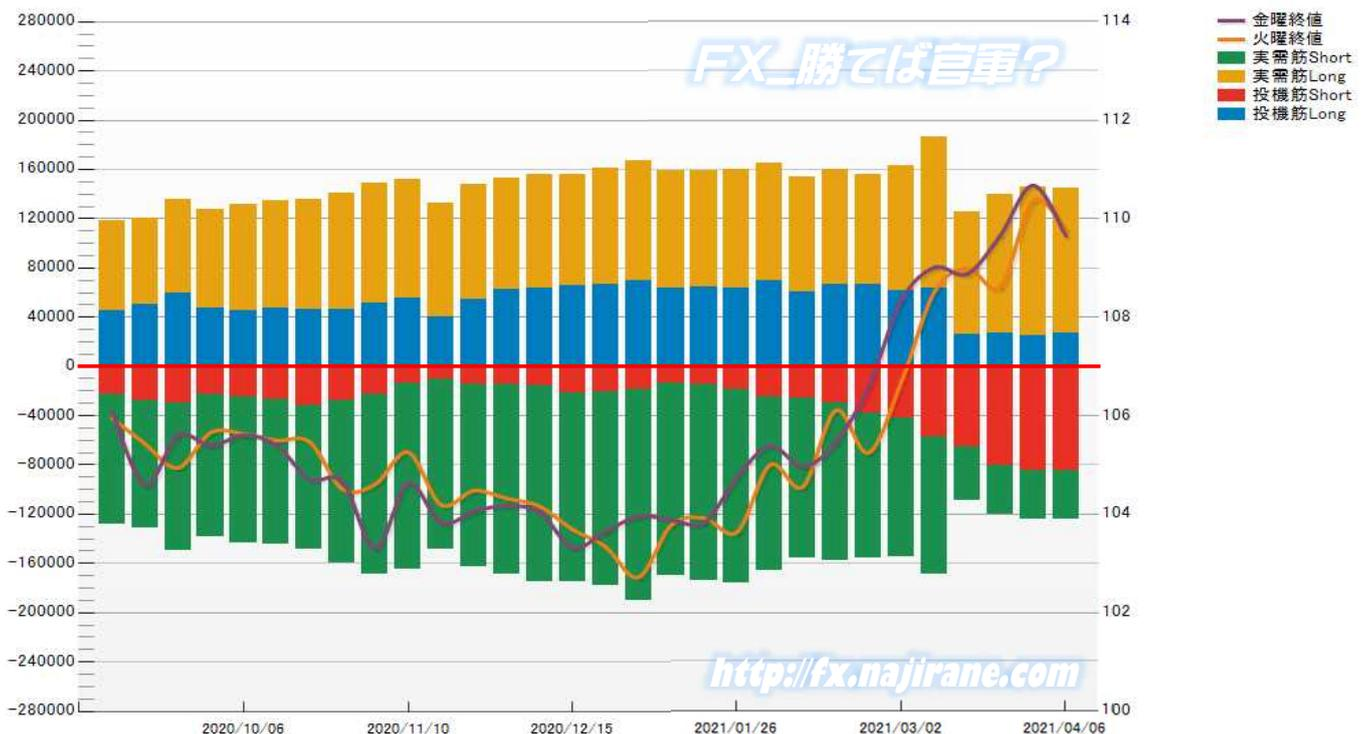
FXに勝てば官軍?

JAPANESE YEN - CHICAGO MERCANTILE EXCHANGE  
FUTURES ONLY POSITIONS

Code-097741  
2021/04/09 公表値

Date	投機筋集計				実需筋集計				投機筋+実需筋合計				ドル円終値	
	円買い	円売り	売り越し	売買計	円買い	円売り	売り越し	売買計	円買い	円売り	売り越し	売買計	火曜締め	金曜締め
2021/04/06	26794	84783	57989	111577	117846	39309	-78537	157155	144640	124092	-20548	268732	109.78	109.65
2021/03/30	24724	84205	59481	108929	121115	40234	-80881	161349	145839	124439	-21400	270278	110.36	110.68
2021/03/23	27524	81049	53525	108573	112098	39186	-72912	151284	139622	120235	-19387	259857	108.62	109.66
2021/03/16	26003	65371	39368	91374	99385	43104	-56281	142489	125388	108475	-16913	233863	109.00	108.88
2021/03/09	64027	57513	-6514	121540	122099	111283	-10816	233382	186126	168796	-17330	354922	108.52	109.01
2021/03/02	61259	41989	-19270	103248	101787	113100	11313	214887	163046	155089	-7957	318135	106.70	108.35
2021/02/23	66670	38048	-28622	104718	89663	117750	28087	207413	156333	155798	-535	312131	105.25	106.60
2021/02/16	66732	29550	-37182	96282	92764	128250	35486	221014	159496	157800	-1696	317296	106.11	105.46
2021/02/09	60719	26101	-34618	86820	92849	129722	36873	222571	153568	155823	2255	309391	104.56	104.97
2021/02/02	69602	24973	-44629	94575	95041	140921	45880	235962	164643	165894	1251	330537	105.00	105.39
2021/01/26	63463	18471	-44992	81934	96095	157655	61560	253750	159558	176126	16568	335684	103.64	104.75
2021/01/19	64143	14129	-50014	78272	94924	159866	64942	254790	159067	173995	14928	333062	103.92	103.83
2021/01/12	63857	13337	-50520	77194	94609	156406	61797	251015	158466	169743	11277	328209	103.78	103.89
2021/01/05	69163	18973	-50190	88136	98129	171246	73117	269375	167292	190219	22927	357511	102.72	103.96
2020/12/21	66970	20877	-46093	87847	93605	156671	63066	250276	160575	177548	16973	338123	103.34	103.65
2020/12/15	65376	21413	-43963	86789	90761	153874	63113	244635	156137	175287	19150	331424	103.69	103.32
2020/12/08	63585	15419	-48166	79004	92587	159561	66974	252148	156172	174980	18808	331152	104.16	104.04
2020/12/01	62449	14946	-47503	77395	90038	153443	63405	243481	152487	168389	15902	320876	104.32	104.17
2020/11/24	54472	14230	-40242	68702	93462	148259	54797	241721	147934	162489	14555	310423	104.48	104.06
2020/11/17	40313	10646	-29667	50959	92697	137577	44880	230274	133010	148223	15213	281233	104.19	103.82
2020/11/10	55644	13750	-41894	69394	96135	151491	55356	247626	151779	165241	13462	317020	105.26	104.63
2020/11/03	51012	22914	-28098	73926	97895	145570	47675	243465	148907	168484	19577	317391	104.61	103.30
2020/10/27	46131	28238	-17893	74369	94605	131414	36809	226019	140736	159652	18916	300388	104.51	104.67
2020/10/20	46524	32341	-14183	78865	88750	115778	27028	204528	135274	148119	12845	283393	105.47	104.71
2020/10/13	47245	27269	-19976	74514	86989	117085	30096	204074	134234	144354	10120	278588	105.50	105.40
2020/10/06	45779	24677	-21102	70456	86102	119068	32966	205170	131881	143745	11864	275626	105.63	105.61
2020/09/29	47535	22746	-24789	70281	79984	116054	36070	196038	127519	138800	11281	266319	105.66	105.39
2020/09/22	59033	29452	-29581	88485	76239	119883	43644	196122	135272	149335	14063	284607	104.94	105.61
2020/09/15	50360	27471	-22889	77831	69658	104286	34628	173944	120018	131757	11739	251775	105.43	104.59
2020/09/08	44850	23108	-21742	67958	73161	105346	32185	178507	118011	128454	10443	246465	105.95	106.08

JAPANESE YEN - CHICAGO MERCANTILE EXCHANGE  
FUTURES ONLY POSITIONS Code-097741

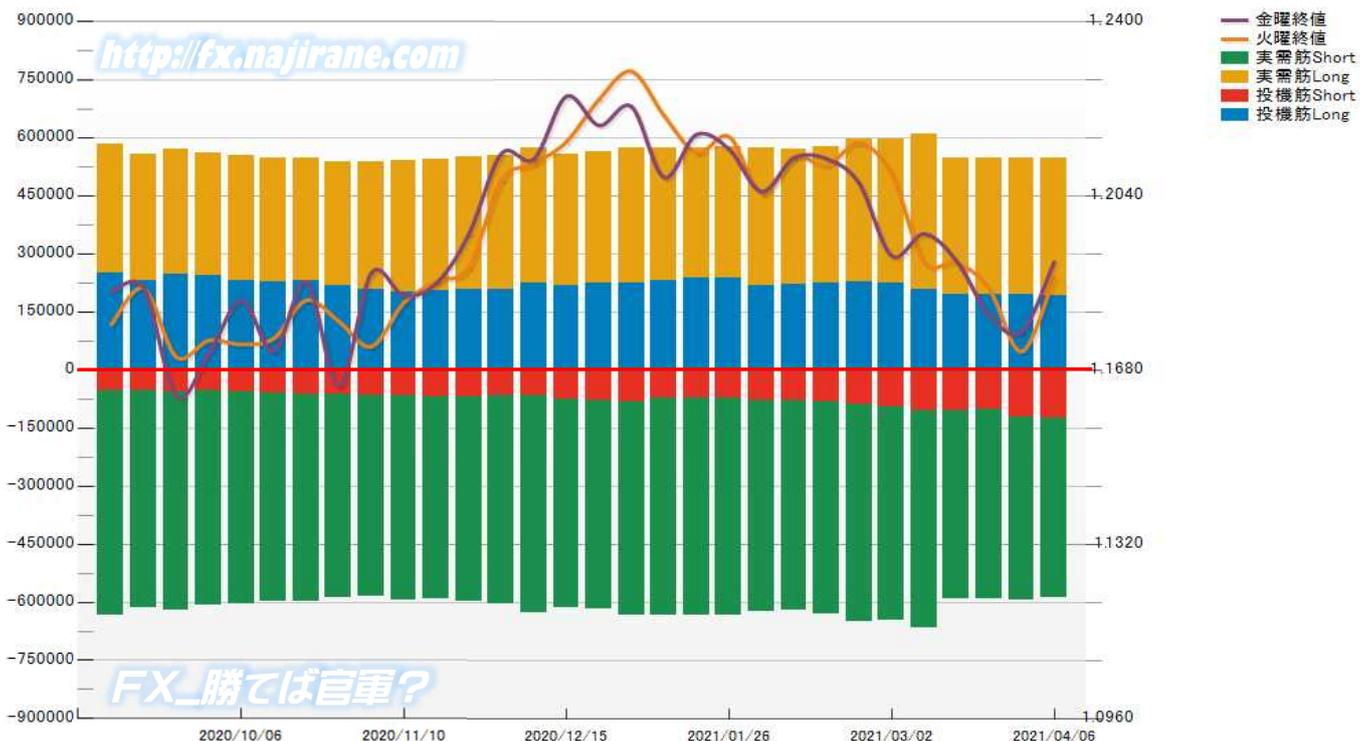


EURO FX - CHICAGO MERCANTILE EXCHANGE  
FUTURES ONLY POSITIONS

Code-099741  
2021/04/09 公表値

Date	投機筋集計				実需筋集計				投機筋+実需筋合計				ユーロドル終値	
	EUR買い	EUR売り	売り越し	売買計	EUR買い	EUR売り	売り越し	売買計	EUR買い	EUR売り	売り越し	売買計	火曜締め	金曜締め
2021/04/06	192230	124708	-67522	316938	354401	464142	109741	818543	546631	588850	42219	1135481	1.1872	1.1903
2021/03/30	194763	121024	-73739	315787	351292	472620	121328	823912	546055	593644	47589	1139699	1.1718	1.1759
2021/03/23	195500	102178	-93322	297678	350520	488553	138033	839073	546020	590731	44711	1136751	1.1847	1.1793
2021/03/16	195857	105881	-89976	301738	349395	484374	134979	833769	545252	590255	45003	1135507	1.1902	1.1905
2021/03/09	207588	105624	-101964	313212	402394	559836	157442	962230	609982	665460	55478	1275442	1.1902	1.1961
2021/03/02	222655	96667	-125988	319322	374362	550290	175928	924652	597017	646957	49940	1243974	1.2084	1.1916
2021/02/23	228501	90136	-138365	318637	366500	560917	194417	927417	595001	651053	56052	1246054	1.2149	1.2066
2021/02/16	222895	82889	-140006	305784	352756	546512	193756	899268	575651	629401	53750	1205052	1.2103	1.2116
2021/02/09	220943	80721	-140222	301664	349377	541364	191987	890741	570320	622085	51765	1192405	1.2120	1.2118
2021/02/02	216887	79884	-137003	296771	354432	543240	188808	897672	571319	623124	51805	1194443	1.2044	1.2049
2021/01/26	238099	72755	-165344	310854	339228	559856	220628	899084	577327	632611	55284	1209938	1.2162	1.2136
2021/01/19	236533	73067	-163466	309600	337268	559646	222378	896914	573801	632713	58912	1206514	1.2128	1.2166
2021/01/12	228757	72867	-155890	301624	345185	560987	215802	906172	573942	633854	59912	1207796	1.2206	1.2078
2021/01/05	224832	81841	-142991	306673	349449	550714	201265	900163	574281	632555	58274	1206836	1.2297	1.2224
2020/12/21	222443	78541	-143902	300984	339342	538743	199401	878085	561785	617284	55499	1179069	1.2239	1.2185
2020/12/15	218710	76877	-141833	295587	338345	537607	199262	875952	557055	614484	57429	1171539	1.2151	1.2245
2020/12/08	222521	66092	-156429	288613	349005	562077	213072	911082	571526	628169	56643	1199695	1.2106	1.2116
2020/12/01	207302	67408	-139894	274710	345848	536756	190908	882604	553150	604164	51014	1157314	1.2072	1.2127
2020/11/24	206354	68104	-138250	274458	342250	530912	188662	873162	548604	599016	50412	1147620	1.1892	1.1961
2020/11/17	203551	69591	-133960	273142	338363	522088	183725	860451	541914	591679	49765	1133593	1.1863	1.1859
2020/11/10	202374	67087	-135287	269461	339154	526728	187574	865882	541528	593815	52287	1135343	1.1819	1.1834
2020/11/03	208237	67888	-140349	276125	329671	516373	186702	846044	537908	584261	46353	1122169	1.1728	1.1880
2020/10/27	217443	61888	-155555	279331	320086	526904	206818	846990	537529	588792	51263	1126321	1.1780	1.1647
2020/10/20	229878	63935	-165943	293813	316168	535679	219511	851847	546046	599614	53568	1145660	1.1824	1.1863
2020/10/13	228295	59658	-168637	287953	320037	538976	218939	859013	548332	598634	50302	1146966	1.1745	1.1718
2020/10/06	231369	57061	-174308	288430	322277	548547	226270	870824	553646	605608	51962	1159254	1.1733	1.1824
2020/09/29	241967	53851	-188116	295818	319362	554998	235636	874360	561329	608849	47520	1170178	1.1741	1.1712
2020/09/22	247049	56227	-190822	303276	324148	563561	239413	887709	571197	619788	48591	1190985	1.1707	1.1626
2020/09/15	230695	52119	-178576	282814	326724	561883	235159	888607	557419	614002	56583	1171421	1.1849	1.1849
2020/09/08	248683	51869	-196814	300552	332939	581988	249049	914927	581622	633857	52235	1215479	1.1774	1.1841

EURO FX - CHICAGO MERCANTILE EXCHANGE  
FUTURES ONLY POSITIONS Code-099741



# Bitcoin/USD 及び CME Futures (当月及び限月別)

※取引単位=5ビットコイン  
(CME CFビットコイン参考基準レート=BRRを対象)

Bitcoin/USD					CME Futures		2021/04		2021/05		2021/06		2021/07		2021/08	
Date	Open	High	Low	Close	Volume	OpenInt	Close	Volume	Close	Volume	Close	Volume	Close	Volume	Close	Volume
2021/1/4	33148	33621	28497	31388	17234	11125	32855	52	33065	3	33275		0		0	
2021/1/5	31387	34486	29998	34285	9616	11296	35780	45	35695	10	36055	1	0		0	
2021/1/6	34310	36478	33465	36074	21469	11288	38000	86	38245	13	38605	3	0		0	
2021/1/7	36058	40301	36053	39632	19737	11380	41190	30	41570	2	41980	2	0		0	
2021/1/8	39675	41946	36697	39037	18636	11304	41030	75	41675	2	42085	1	0		0	
2021/1/11	38456	38661	30314	34468	27690	12234	35115	129	33720	9	35845	9	0		0	
2021/1/12	34470	36609	32527	33683	18040	12039	35935	105	36330	13	36945	3	0		0	
2021/1/13	33649	37804	32436	37219	19191	12265	37765	85	38130	43	38455	1	0		0	
2021/1/14	37165	40046	36786	38941	12611	12148	41035	139	41535	98	41860	1	0		0	
2021/1/15	38873	39678	34459	35585	17310	12089	36900	141	37290	50	38040	2	0		0	
2021/1/18	36215	37424	34823	36506	0	0	0	0	0	0	0	0	0		0	
2021/1/19	36464	37833	36117	36695	18337	11945	38075	246	38535	109	39130	2	0		0	
2021/1/20	36686	36705	33537	35030	13613	11834	36350	146	36715	129	37025	2	0		0	
2021/1/21	35008	35666	30121	30824	18667	11773	32930	281	33245	69	33585	10	0		0	
2021/1/22	30857	33850	28823	33555	18817	11111	34610	256	34960	127	35455	9	0		0	
2021/1/25	32181	34688	31938	32487	13238	10902	34635	130	35040	44	35490	5	0		0	
2021/1/26	32488	32792	30872	32657	13724	10787	32855	140	33155	41	33605	2	0		0	
2021/1/27	32736	32937	29272	30611	24655	10705	32175	426	32445	249	32695	40	0		0	
2021/1/28	30601	33548	29938	33548	13911	9989	33450	88	33775	50	33910	20	0		0	
2021/1/29	33537	38604	32003	34569	21507	9614	35690	437	36110	158	36330	12	0		0	
2021/2/1	33007	34701	32343	33560	7410	9299	34710	118	35075	50	35300	10	35700		0	
2021/2/2	33562	36004	33464	35652	7056	9469	36920	142	37395	100	37845	16	38245		0	
2021/2/3	35629	37523	35426	37309	5786	10007	38270	176	38680	77	39085	3	39485		0	
2021/2/4	37315	38740	36250	37295	7365	10133	38735	208	39155	69	39590	5	39990		0	
2021/2/5	37294	38339	36638	37771	5800	10426	38940	138	39400	42	39900	4	40300		0	
2021/2/8	38829	44988	38078	44715	17454	11172	45840	462	46355	163	46720	24	47120		2	
2021/2/9	44669	48165	44669	46827	14212	11055	49070	604	49750	119	50300	25	50700		0	
2021/2/10	46880	47337	43769	45214	12168	10932	46240	314	46835	102	47405	33	47805		0	
2021/2/11	45230	48619	44061	47678	10938	11185	48950	359	49605	81	50270	20	50700		3	
2021/2/12	47710	48919	46264	47678	9433	11306	49375	323	49990	67	50755	3	51185		3	
2021/2/15	49114	49114	46002	48246	0	0	0	0	0	0	0	0	0		0	
2021/2/16	48260	50523	47077	49150	20887	11426	50385	1384	51050	514	51895	44	52255		1	
2021/2/17	49135	52623	48996	52127	12700	11769	54380	494	55195	215	55955	99	56515		0	
2021/2/18	52143	52540	50909	51840	10639	11571	53930	283	54730	88	55375	26	56025		0	
2021/2/19	51875	55710	50798	55353	15735	11331	57585	708	58535	237	59090	74	59900		4	
2021/2/22	57356	57587	48391	54151	25944	11044	55620	494	56355	158	57200	31	58010		4	
2021/2/23	54157	54330	45055	48685	29926	10572	48850	1441	49450	461	50015	143	50605		5	
2021/2/24	48697	51345	47041	48797	14542	10276	45455	706	51090	283	51720	80	52590		1	
2021/2/25	48885	52051	47490	48165	14375	9989	49990	470	50580	108	51345	50	52130		1	
2021/2/26	48126	48436	44256	46234	11741	8236	46905	774	47615	243	48200	171	49055		2	49910
2021/3/1	45271	49488	44976	49138	8338	8240	49355	745	49855	203	50365	172	51165		19	51960
2021/3/2	49169	50218	47099	47819	7358	8068	48445	726	49010	451	49500	163	50160		25	50920
2021/3/3	47845	52601	47790	50618	7959	8387	51520	1176	52055	320	52670	103	53385		16	54145
2021/3/4	50602	51773	47540	48251	13562	8316	48855	1125	49435	367	49910	237	50410		38	51170
2021/3/5	48251	49463	46382	49254	10606	7903	50055	1048	50540	345	51025	263	51465		16	52225
2021/3/8	50515	51978	49358	51605	8992	8338	52705	1066	53275	253	53725	104	54195		39	54995
2021/3/9	51602	54870	51602	54777	6704	8785	55315	817	55915	216	56365	60	56835		39	57635
2021/3/10	54807	57379	53079	56928	8319	8901	57265	911	57930	247	58515	60	59100		1	59885
2021/3/11	56941	58025	54342	57924	9126	8791	58615	990	59230	257	59875	85	60495		6	61280
2021/3/12	57954	58143	55127	56750	10403	9385	57850	1332	58540	899	59280	205	59945		1	60730
2021/3/15	60208	60716	54945	56107	12762	9379	57660	1762	58330	460	59035	151	59705		17	60490
2021/3/16	56148	56818	53328	56338	8353	9335	56615	843	57345	312	58050	85	58705		16	59490
2021/3/17	56309	58955	54186	58326	9879	9383	58710	1747	59390	258	60075	129	60715		41	61500
2021/3/18	58357	60071	57045	57740	13294	9636	58050	3080	58805	371	59465	166	60140		15	60925
2021/3/19	57697	59442	56306	58411	8311	9825	59720	1345	60430	274	61040	136	61725		1	62510
2021/3/22	57637	58408	53824	54618	11177	9825	56040	4033	56750	777	57525	166	58210			58975
2021/3/23	54576	55835	52991	54407	14558	9897	55245	3556	55900	1032	56560	279	57200		27	57600
2021/3/24	54395	57192	51765	52684	14528	9933	54980	4904	55520	661	56130	238	56680		22	57250
2021/3/25	52596	53143	50454	51741	20042	9442	52405	7474	52935	1083	53460	313	53850		23	54435
2021/3/26	51757	54274	51274	54010	7270	8421	54060	5439	54645	1293	55190	348	55715		80	56320
2021/3/29	55142	58377	54924	57537	8418	9180	58210	7078	58695	883	59165	310	59700		103	60100
2021/3/30	57554	59382	57058	58754	5157	9322	59705	4634	60215	360	60690	126	61130		24	61600
2021/3/31	58758	59812	57026	58962	7486	9890	59285	6924	59900	394	60445	112	60890		49	61355
2021/4/1	59948	59471	58001	58737	2429	10054	59615	2179	60130	163	60640	66	61045		20	61490
2021/4/2	58754	60056	58490	58837	0	0	---	---	---	---	---	---	---		---	---
2021/4/5	58116	59210	56838	58668	6433	9944	59840	5908	60430	373	60985	132	61490			61940
2021/4/6	58675	59460	57386	57947	5919	9865	58735	5272	59270	498	59775	112	60270		21	60615
2021/4/7	57927	58624	55497	56224	15314	9121	56310	11417	56670	3141	57085	644	57505		94	58000
2021/4/8	56186	58143	55726	57677	5308	8994	58155	4605	58545	546	58960	135	59375		16	59870



Date	BTC(BitCoin)/JPY					ETH(Ethereum)/JPY					XRP(Ripple)/JPY				
	Open	High	Low	Close	Volume	Open	High	Low	Close	Volume	Open	High	Low	Close	Volume
2021/2/9	4859419.50	5032736.50	4725553.50	4861180.00	9601841.03	183805.31	190107.48	179893.03	184908.17	4620597.21	47.1011	50.8699	47.0666	49.3627	1007642.78
2021/2/10	4859993.50	4938889.00	4593347.50	4699295.50	9133352.72	184908.67	191015.13	176542.20	182481.00	4385218.86	49.3551	55.7942	48.8288	52.6699	1443046.19
2021/2/11	4697258.50	5075942.50	4621745.50	5018622.00	8525691.98	182425.64	189090.44	178716.45	186857.30	3773341.68	52.6289	55.2613	52.4314	54.9727	940620.88
2021/2/12	5015239.00	5106067.00	4878406.50	4985397.00	8034069.64	186824.95	195340.13	182811.19	193469.55	3977944.51	54.9560	64.2924	54.3007	63.8687	1463991.97
2021/2/13	4983965.00	5042370.50	4868638.00	4944005.00	7373204.67	193517.20	196415.44	185816.89	190401.66	3711189.58	63.8176	66.8536	57.7111	66.0169	1486293.54
2021/2/14	4944949.00	5194023.50	4944949.00	5118628.00	7485955.81	190429.20	193974.80	187862.17	189656.58	3303244.92	65.9595	66.3727	59.5263	62.4307	1099111.01
2021/2/15	5116447.50	5136843.50	4866887.50	5052114.50	8121086.91	189613.78	193159.20	176812.72	187541.92	4104869.59	62.3530	63.0712	54.7688	57.8409	1113108.78
2021/2/16	502051.50	5307425.00	4976384.50	5221164.00	8176617.31	187452.83	192594.36	183112.86	189009.55	3636716.87	57.8071	60.9685	51.9394	55.2730	1094158.37
2021/2/17	5211950.00	5562161.00	5209370.00	5520363.50	8555460.89	189039.55	196257.17	183863.17	195673.17	3806150.10	55.2679	58.6704	52.6295	56.6906	987964.03
2021/2/18	5519513.00	5551026.00	5395121.00	5460206.00	5499818.68	195646.50	206504.09	195646.50	204700.34	2985364.87	56.6441	59.1617	55.3948	56.2540	593958.95
2021/2/19	5459803.00	5916876.00	5384070.00	5893122.50	6695280.73	204849.38	207994.02	200522.50	206689.52	2769914.31	56.2684	61.0326	55.0450	59.7893	727199.88
2021/2/20	5893038.50	6063637.00	5760096.00	5919705.50	7190811.16	206661.91	214716.17	193020.34	202552.11	3661183.58	59.7750	61.4137	50.8709	54.6087	832796.77
2021/2/21	5916439.50	6155129.50	5874657.50	6072535.50	5477063.55	202461.27	208326.83	199474.48	204275.59	2493451.34	54.5419	58.9198	53.6539	57.8928	693341.56
2021/2/22	6071775.00	6070003.50	5160265.00	5692256.50	9666332.61	204271.03	204365.59	166568.45	187125.30	4453394.52	57.8680	67.6048	54.9417	60.0380	1970938.77
2021/2/23	5692005.50	5692005.50	4767434.50	5141033.00	11172203.45	187063.98	187063.98	145118.88	165336.72	5478553.98	59.9590	59.9590	39.9204	49.8644	1511952.34
2021/2/24	5142155.50	5411246.00	4904768.00	5266578.50	6748922.66	165470.72	180996.28	159074.69	172345.45	3319495.58	49.9316	52.8183	48.1517	49.9934	849287.02
2021/2/25	5266975.50	5512480.00	5010343.50	5010343.50	5798986.26	172220.23	177233.11	155858.34	157001.00	2604620.82	49.9875	51.1377	45.6496	46.2292	633274.51
2021/2/26	5019558.00	5158720.00	4713658.00	4939588.50	37411440.68	157314.81	166269.66	149350.00	154140.02	3350921.52	46.2736	48.0412	44.1523	45.6120	690336.52
2021/2/27	4940122.50	5143559.00	4825453.50	4923459.50	4893879.02	154235.50	162550.23	152834.58	155625.89	2211005.26	45.6125	48.7775	45.6125	46.6683	507032.39
2021/2/28	4924053.00	4979739.50	4609342.00	4806435.50	5690901.10	155613.88	156523.25	138623.88	150786.08	2942891.87	46.6635	46.8421	42.3927	44.1857	460633.45
2021/3/1	4808749.50	5320318.00	4802892.00	5302353.50	5757477.05	150903.45	167536.38	150789.75	167165.55	2567548.32	44.2024	48.1143	44.0299	47.7813	379000.77
2021/3/2	5300309.50	5355372.50	5041585.00	5164800.00	5074290.62	167096.72	170680.67	155963.61	159347.53	2404575.79	47.7014	48.5842	45.3366	46.6358	362557.30
2021/3/3	5168762.50	5614850.00	5152246.00	5411180.50	5698405.56	159223.94	176475.11	158161.58	168728.17	2427811.44	46.6428	49.9173	46.2696	48.2118	353794.90
2021/3/4	5409473.50	5536637.50	5143455.00	5242518.00	5650881.42	168596.55	173699.54	163088.25	166460.44	2472875.86	48.1883	53.0340	46.8884	52.5325	650702.36
2021/3/5	5238833.00	5351757.50	5019726.50	5301517.50	5268861.74	166420.22	167720.31	157247.20	166137.98	2282730.37	52.4488	52.4488	48.5439	49.6395	464654.62
2021/3/6	5298475.50	5352346.00	5120588.50	5299900.50	3723463.49	166040.23	180856.02	164600.50	179299.48	2464670.89	49.6118	51.0014	49.0301	50.3966	298935.11
2021/3/7	5206983.50	5570322.00	5300583.00	5551061.50	4676316.28	179370.02	177330.75	167988.48	1581116.05	50.3953	50.8495	49.8200	50.6107	256333.00	
2021/3/8	5547530.00	5698883.00	5366852.00	5691187.50	5293693.54	189915.08	199916.66	181133.45	199855.90	3008903.05	50.6130	52.7614	49.6518	51.5887	390772.71
2021/3/9	5694068.50	5692638.00	5669583.00	5952638.00	4893879.02	186901.75	202827.13	196374.55	202827.13	2547351.54	51.6048	52.7671	51.5753	52.7671	327981.59
2021/3/10	5952626.50	6206279.50	5800553.50	6074071.00	6213648.10	202874.92	203499.72	192197.70	195117.78	2727944.93	52.7579	52.9405	49.7332	50.2299	354766.79
2021/3/11	606951.00	6306801.00	5918171.00	6276162.50	6164028.82	194994.98	200107.81	188415.84	198278.20	2607213.90	50.2172	50.3347	48.0638	49.1799	345991.19
2021/3/12	6277910.00	6294995.00	6035224.00	6249197.50	6072030.89	198316.39	199660.36	188432.98	193159.17	2445504.49	49.1833	50.4096	47.1921	48.0832	362557.30
2021/3/13	6263042.50	6723541.00	6127759.00	6675496.00	6613011.36	193166.14	211203.36	189966.75	209790.70	2726601.12	48.0809	50.6658	47.4719	50.1318	350137.49
2021/3/14	6657103.50	6714173.00	6470831.50	6470831.50	4790326.13	209701.14	210455.00	201145.75	202362.64	2110804.20	50.0998	50.3681	48.2414	48.2414	273819.60
2021/3/15	6467025.00	6606172.50	6044710.00	6101050.50	7248224.07	202310.52	206147.25	190849.67	195525.19	2864040.23	48.2388	48.9364	46.5284	47.7496	340044.38
2021/3/16	6093802.50	6195101.00	5849529.50	6193722.50	6514819.29	195602.83	198482.03	187872.22	197023.17	2598141.54	47.7385	56.2018	46.9751	50.4396	804897.44
2021/3/17	6196004.50	6416329.00	5955105.50	6411011.00	5662100.18	197032.38	200302.94	187230.78	198572.72	2669444.44	50.4638	52.7172	49.8499	51.4460	472816.08
2021/3/18	6413427.00	6553693.00	5928633.00	6302688.00	6072527.74	198541.03	201600.41	186148.20	194209.97	2534177.22	51.4422	53.5419	49.7841	51.5161	355769.34
2021/3/19	6301767.00	6479432.50	6175183.00	6355409.00	5344282.34	194178.77	200519.69	190397.03	199784.70	2314579.70	51.5027	52.0630	50.5210	51.3223	286042.63
2021/3/20	6353841.50	6538908.00	6340883.50	6351813.50	5485651.46	197973.66	204202.67	197342.55	197441.22	2470165.69	51.3151	60.2278	51.2123	57.4025	736101.99
2021/3/21	6351407.00	6401293.00	6100411.00	6262833.50	5655313.29	197438.16	198608.73	192158.86	194691.23	2501653.44	57.4488	59.5141	54.4547	56.5968	603137.46
2021/3/22	6262231.50	6353628.00	5908312.00	5931680.50	6148403.87	194707.03	196927.73	182206.78	183983.31	2567131.43	56.5941	65.5586	55.0375	59.8226	1058655.21
2021/3/23	5927978.50	6086569.00	5814095.50	5940237.00	6124294.31	183933.05	187548.66	180707.47	182166.09	2387235.34	59.8436	65.1707	59.0852	60.4014	825853.71
2021/3/24	5937149.00	6236600.50	5711430.00	5741365.00	7677078.84	182095.81	189181.06	170817.61	173349.05	3397330.95	60.3656	61.5048	51.0391	53.1810	592522.91
2021/3/25	5736195.50	5818221.50	5550537.00	5645039.50	7424192.37	173317.47	177370.45	170009.39	174180.67	3237211.03	53.1154	57.5737	51.3172	56.5003	661838.16
2021/3/26	5642730.50	6043876.00	5631468.00	6043876.00	6209930.03	174164.39	186665.88	174051.16	186657.02	2471655.38	56.4884	63.0659	56.3929	62.1577	366629.06
2021/3/27	6043904.50	6200724.50	5945836.00	6135536.00	5181121.49	186678.28	189943.52	183530.50	188153.53	1984280.96	62.1729	63.1293	59.1729	60.3369	403848.74
2021/3/28	6135692.50	6205338.00	6044056.50	6142776.50	5235462.03	188143.78	189478.73	183529.41	185692.28	1822439.53	60.3296	61.6261	59.7926	60.4669	360672.08
2021/3/29	6142464.00	6396534.00	6034008.00	6343224.00	6329536.85	185682.09	201686.50	184713.81	197872.38	2503952.51	60.4548	62.5956	60.1373	64.3744	389890.03
2021/3/30	6343217.00	6557940.50	6294140.00	6499116.50	6002334.12	199848.36	205334.67	197185.25	203633.03	2483348.93	62.3597	64.4367	61.9168	62.5293	422658.00
2021/3/31	6500504.50	6634521.50	6389997.00	6525806.50	7257038.58	203640.14	215681.56	198475.48	212476.38	3347909.53	62.5265	64.1669	60.2783	63.5614	537156.41
2021/4/1	6526663.00	6598826.50	6480366.50	6536843.50	6821493.44	212564.45	220039.22	211496.50	218715.17	3419560.24	63.5712	65.9852	61.8966	64.0780	522653.67
2021/4/2	6537183.00	6686444.00	6513144.00	6574170.00	6501497.17	218677.09	238288.27	216924.41	237266.86	3859471.71	64.0855	68.3476	63.5450	68.2576	598347.10
2021/4/3	6575620.00	6654537.50	6377067.50	6377067.50	6602624.86	237230.36	237459.14	224557.52	224557.52						

Date	日経平均(^N225)					CME日経平均先物ドル建て(NKD)					CME日経平均先物円建て(NIY)					USDJPY
	Open	High	Low	Close	Volume	Open	High	Low	Close	Volume	Open	High	Low	Close	Volume	
2021-04-09	29,865.53	30,064.35	29,768.06	29,768.06	64,900,000.0	29,785.0	30,100.0	29,775.0	29,945.0	3,545	29,750.0	30,075.0	29,745.0	29,920.0	20,788	109.65
2021-04-08	29,675.88	29,744.79	29,516.42	29,708.98	62,600,000.0	29,710.0	29,800.0	29,535.0	29,720.0	3,545	29,685.0	29,775.0	29,510.0	29,695.0	20,788	109.27
2021-04-07	29,743.48	29,867.94	29,523.55	29,730.79	61,500,000.0	29,675.0	29,885.0	29,540.0	29,710.0	4,175	29,650.0	29,870.0	29,515.0	29,680.0	24,560	109.85
2021-04-06	30,208.89	30,208.89	29,665.86	29,696.63	65,500,000.0	30,290.0	30,310.0	29,635.0	29,705.0	5,727	30,270.0	30,280.0	29,615.0	29,680.0	32,261	109.78
2021-04-05	30,084.61	30,195.00	30,024.25	30,089.25	55,400,000.0	30,060.0	30,270.0	30,005.0	30,205.0	3,769	30,045.0	30,245.0	29,985.0	30,185.0	15,720	110.15
2021-04-01	29,441.91	29,585.46	29,318.82	29,388.87	75,600,000.0	29,385.0	29,745.0	29,335.0	29,695.0	4,211	29,365.0	29,720.0	29,310.0	29,675.0	24,953	110.60
2021-03-31	29,278.33	29,348.99	29,165.52	29,178.80	82,000,000.0	29,340.0	29,460.0	29,165.0	29,370.0	4,353	29,330.0	29,435.0	29,140.0	29,345.0	25,433	110.73
2021-03-30	29,365.04	29,478.20	29,283.89	29,432.70	79,900,000.0	29,455.0	29,560.0	29,310.0	29,405.0	5,645	29,430.0	29,535.0	29,280.0	29,370.0	24,956	110.36
2021-03-29	29,478.12	29,578.37	29,200.88	29,384.52	###	29,445.0	29,470.0	29,035.0	29,360.0	7,874	29,445.0	29,445.0	29,015.0	29,330.0	34,389	109.82
2021-03-26	29,068.52	29,240.74	28,953.22	29,176.70	73,700,000.0	28,945.0	29,485.0	28,805.0	29,435.0	7,240	28,870.0	29,460.0	28,775.0	29,415.0	29,915	109.66
2021-03-25	28,457.33	28,821.83	28,414.92	28,729.88	72,800,000.0	28,300.0	28,935.0	28,260.0	28,885.0	9,100	28,275.0	28,910.0	28,230.0	28,860.0	40,573	109.16
2021-03-24	28,765.55	28,867.67	28,379.06	28,405.52	96,000,000.0	28,730.0	28,735.0	28,135.0	28,360.0	8,092	28,670.0	28,685.0	28,105.0	28,335.0	42,687	108.75
2021-03-23	29,381.49	29,496.83	28,995.92	28,995.92	79,200,000.0	29,125.0	29,345.0	28,640.0	28,710.0	5,221	29,080.0	29,320.0	28,615.0	28,680.0	35,869	108.62
2021-03-22	29,444.10	29,472.98	29,107.63	29,174.15	78,800,000.0	29,310.0	29,330.0	28,755.0	29,145.0	6,822	29,285.0	29,305.0	28,730.0	29,115.0	41,355	108.81
2021-03-19	29,904.57	30,049.77	29,621.22	29,792.05	###	29,765.0	29,905.0	28,950.0	29,375.0	9,455	29,775.0	29,885.0	28,925.0	29,350.0	51,546	108.88
2021-03-18	30,148.48	30,485.00	30,041.50	30,216.75	95,400,000.0	29,855.0	30,345.0	29,750.0	29,760.0	6,624	29,785.0	30,320.0	29,725.0	29,735.0	39,650	108.97
2021-03-17	29,836.83	29,984.97	29,825.16	29,914.33	74,600,000.0	29,745.0	29,885.0	29,660.0	29,840.0	3,770	29,695.0	29,860.0	29,625.0	29,815.0	22,856	108.86
2021-03-16	29,770.39	30,026.40	29,755.47	29,921.09	83,800,000.0	29,695.0	29,890.0	29,600.0	29,725.0	3,852	29,660.0	29,860.0	29,570.0	29,700.0	22,759	109.00
2021-03-15	29,804.50	29,884.73	29,670.31	29,766.97	94,100,000.0	29,575.0	29,750.0	29,445.0	29,660.0	3,965	29,620.0	29,715.0	29,415.0	29,625.0	28,030	109.15
2021-03-12	29,287.74	29,744.32	29,210.40	29,717.83	96,600,000.0	29,210.0	29,625.0	29,065.0	29,570.0	5,867	29,195.0	29,595.0	29,030.0	29,540.0	36,042	109.01
2021-03-11	29,033.92	29,255.42	28,995.33	29,211.64	78,500,000.0	29,110.0	29,375.0	29,010.0	29,290.0	7,381	28,950.0	29,200.0	28,825.0	29,105.0	32,774	108.53
2021-03-10	29,118.28	29,233.47	28,960.09	29,036.56	83,000,000.0	29,205.0	29,265.0	28,965.0	29,105.0	7,004	28,995.0	29,075.0	28,770.0	28,925.0	25,127	108.43
2021-03-09	28,748.87	29,053.56	28,609.21	29,027.94	96,700,000.0	28,845.0	29,285.0	28,620.0	29,220.0	11,662	28,675.0	29,090.0	28,420.0	29,020.0	19,505	108.52
2021-03-08	29,208.19	29,255.90	28,644.26	28,743.25	92,400,000.0	29,235.0	29,470.0	28,565.0	28,835.0	17,013	29,080.0	29,255.0	28,370.0	28,635.0	13,721	108.93
2021-03-05	28,725.48	28,867.83	28,308.57	28,864.32	85,800,000.0	28,900.0	29,220.0	28,305.0	29,175.0	11,534	28,450.0	28,985.0	28,125.0	28,985.0	2,892	108.35
2021-03-04	29,198.42	29,277.19	28,711.04	28,930.11	75,200,000.0	29,335.0	29,345.0	28,715.0	28,910.0	11,024	29,035.0	29,065.0	28,530.0	28,705.0	1,478	107.98
2021-03-03	29,482.12	29,604.37	29,336.60	29,559.10	68,800,000.0	29,530.0	29,765.0	29,355.0	29,275.0	7,431	29,155.0	29,570.0	29,080.0	29,080.0	660	107.01
2021-03-02	29,939.75	29,996.39	29,314.82	29,408.17	70,100,000.0	29,930.0	30,030.0	29,315.0	29,520.0	7,728	29,760.0	29,760.0	29,140.0	29,320.0	85	106.70
2021-03-01	29,419.45	29,686.39	29,396.04	29,663.50	62,700,000.0	29,285.0	29,935.0	29,280.0	29,905.0	6,097	29,405.0	29,700.0	29,330.0	29,700.0	63	106.78
2021-02-26	29,753.73	29,760.31	28,966.01	28,966.01	92,900,000.0	29,585.0	29,670.0	28,985.0	29,285.0	11,191	28,830.0	29,290.0	28,825.0	29,085.0	245	106.60
2021-02-25	30,077.27	30,213.28	30,044.43	30,168.27	70,100,000.0	30,065.0	30,245.0	29,505.0	29,620.0	7,021	29,960.0	30,030.0	29,340.0	29,425.0	25	106.25
2021-02-24	30,020.11	30,089.59	29,671.70	29,671.70	79,300,000.0	30,015.0	30,120.0	29,620.0	30,065.0	7,319	29,635.0	29,910.0	29,450.0	29,860.0	352	105.87
2021-02-23						29,995.0	30,140.0	29,650.0	30,005.0	5,066	29,815.0	29,910.0	29,485.0	29,800.0	58	105.25
2021-02-22	30,281.78	30,458.13	30,089.18	30,156.03	62,800,000.0	30,205.0	30,460.0	29,975.0	29,990.0	6,387	30,020.0	30,020.0	29,785.0	29,785.0	57	105.07
2021-02-19	29,970.59	30,169.59	29,847.33	30,017.92	63,700,000.0	30,135.0	30,320.0	29,750.0	30,205.0	6,346	29,975.0	30,100.0	29,975.0	29,995.0	12	105.46
2021-02-18	30,311.98	30,560.49	30,140.01	30,236.09	77,900,000.0	30,355.0	30,575.0	29,890.0	30,130.0	7,596	29,995.0	29,995.0	29,775.0	29,920.0	13	105.69
2021-02-17	30,366.82	30,398.20	30,191.01	30,292.19	74,800,000.0	30,450.0	30,450.0	30,150.0	30,350.0	6,493	30,025.0	30,170.0	30,020.0	30,140.0	9	105.88
2021-02-16	29,229.46	30,191.65	30,467.75	30,467.75	81,300,000.0	29,645.0	30,725.0	29,640.0	30,415.0	12,225	29,945.0	30,410.0	29,940.0	30,215.0	20	106.11
2021-02-12	29,635.88	29,650.51	29,417.32	29,520.07	79,800,000.0	29,490.0	29,670.0	29,305.0	29,625.0	3,740	29,275.0	29,410.0	29,205.0	29,410.0	4	104.97
2021-02-11						29,320.0	29,495.0	29,235.0	29,465.0	1,856	29,265.0	29,265.0	29,250.0	29,250.0	26	104.75
2021-02-10	29,412.55	29,562.93	29,368.18	29,562.93	81,100,000.0	29,445.0	29,560.0	29,175.0	29,270.0	5,805	29,205.0	29,205.0	29,045.0	29,050.0	14	104.62
2021-02-09	29,435.61	29,585.75	29,350.48	29,505.93	86,900,000.0	29,515.0	29,590.0	29,350.0	29,420.0	3,624	29,205.0	29,205.0	29,205.0	29,205.0	4	104.56
2021-02-08	28,831.58	29,400.56	28,817.60	29,388.50	93,600,000.0	28,810.0	29,535.0	28,810.0	29,445.0	6,946	28,675.0	29,290.0	28,675.0	29,230.0	11	105.24
2021-02-05	28,631.46	28,785.71	28,548.27	28,779.19	93,200,000.0	28,655.0	28,930.0	28,535.0	28,790.0	3,968	28,450.0	28,585.0	28,420.0	28,585.0	23	105.39
2021-02-04	28,557.46	28,600.22	28,325.89	28,341.95	81,100,000.0	28,610.0	28,680.0	28,295.0	28,620.0	3,815	28,360.0	28,405.0	28,135.0	28,405.0	11	105.53
2021-02-03	28,482.71	28,669.95	28,402.30	28,646.50	84,000,000.0	28,480.0	28,725.0	28,405.0	28,585.0	3,326	28,380.0	28,380.0	28,380.0	28,380.0	14	105.04
2021-02-02	28,207.48	28,379.31	28,089.12	28,362.17	67,500,000.0	28,265.0	28,520.0	28,080.0	28,490.0	5,222	28,105.0	28,275.0	28,105.0	28,275.0	3	105.00
2021-02-01	27,649.07	28,107.10	27,649.07	28,091.05	65,700,000.0	27,720.0	28,310.0	27,575.0	28,300.0	7,792	27,995.0	28,105.0	27,995.0	28,095.0	14	104.95
2021-01-29	28,320.72	28,320.72	27,629.80	27,663.39	91,700,000.0	28,390.0	28,390.0	27,580.0	27,785.0	11,770	27,985.0	27,985.0	27,440.0	27,585.0	137	104.75
2021-01-28	28,169.27	28,360.48	27,975.85	28,197.42	###	28,195.0	28,535.0	27,825.0	28,410.0	17,010	27,855.0	28,200.0	27,610.0	28,200.0	16	104.23
2021-01-27	28,665.34	28,754.99	28,542.00	28,635.21	69,000,000.0	28,720.0	28,760.0	28,095.0	28,195.0	6,502	28,275.0	28,275.0	27,985.0	27,985.0	3	104.08
2021-01-26	28,696.30	28,740.71	28,527.81	28,546.18	63,500,000.0	28,825.0	28,825.0	28,515.0	28,725.0	4,090	28,470.0	28,530.0	28,315.0	28,515.0	8	103.64
2021-01-25	28,698.89	28,822.29	28,566.85	28,822.29	57,300,000.0	28,630.0	28,855.0	28,480.0	28,840.0	5,329	28,625.0	28,625.0	28,625.0	28,625.0	103.77	
2021-01-22	28,580.20	28,698.18	28,527.16	28,631.45	66,900,000.0	28,690.0	28,700.0	28,410.0	28,625.0	3,987	28,430.0	28,470.0	28,370.0	28,420.0	17	103.83
2021-01-21	28,71															

# 過去5日及び過去4週の4本値と各種ピボット

# 2021/04/05 ~ 2021/04/09

USD/JPY										Demark						Pivot					Fibonacci Zone								
当日のOHLCLから計算される翌日の										TD Range Projection						TD pivot points													
日足	Open	High	Low	Close	値幅/日	引け形態	真の高値	真の安値	予想高値	予想安値	予想高値	予想安値	StopLoss	Support			Resistance		StopLoss	3-days AVG				Support Zone 2	Support Zone 1	BP	Resistance Zone 1	Resistance Zone 2	
													LBOP	S2	S1	PP	R1	R2	HBOP										
2021/04/05	110.68	110.75	109.96	110.15	79p	陰線引け	-	-					109.04	109.50	109.83	110.29	110.61	111.07	111.40						109.20 ~ 109.50	109.80 ~ 109.90	110.29	110.68 ~ 110.77	111.07 ~ 111.37
2021/04/06	110.15	110.55	109.67	109.78	88p	陰線引け	110.55	109.67	110.17	109.29	110.17	109.29	108.57	109.12	109.45	110.00	110.33	110.88	111.21						108.78 ~ 109.12	109.46 ~ 109.56	110.00	110.44 ~ 110.55	110.88 ~ 111.22
2021/04/07	109.78	109.94	109.58	109.85	36p	陰線引け	109.94	109.58	110.07	109.71	110.07	109.71	109.28	109.43	109.64	109.79	110.00	110.15	110.36	110.03	Bear				109.29 ~ 109.43	109.57 ~ 109.61	109.79	109.97 ~ 110.01	110.15 ~ 110.29
2021/04/08	109.84	109.90	109.00	109.27	90p	陰線引け	109.90	109.00	109.59	108.69	109.59	108.69	107.98	108.49	108.88	109.39	109.78	110.29	110.68	109.73	Bull				108.15 ~ 108.49	108.84 ~ 108.94	109.39	109.84 ~ 109.95	110.29 ~ 110.63
2021/04/09	109.27	109.96	109.22	109.65	74p	陰線引け	109.96	109.22	110.17	109.43	110.17	109.43	108.52	108.87	109.26	109.61	110.00	110.35	110.74	109.60	Bull				108.58 ~ 108.87	109.15 ~ 109.24	109.61	109.98 ~ 110.07	110.35 ~ 110.63
週足	Open	High	Low	Close	値幅/週	引け形態	真の高値	真の安値	予想高値	予想安値	予想高値	予想安値	LBOP	S2	S1	PP	R1	R2	HBOP						Support Zone 2	Support Zone 1	BP	Resistance Zone 1	Resistance Zone 2
2021/03/15 ~ 2021/03/19	109.09	109.36	108.61	108.88	75p	陰線引け	-	-					107.79	108.20	108.54	108.95	109.29	109.70	110.04						107.92 ~ 108.20	108.49 ~ 108.58	108.95	109.32 ~ 109.41	109.70 ~ 109.98
2021/03/22 ~ 2021/03/26	108.88	109.85	108.41	109.66	144p	陰線引け	109.85	108.61	110.37	109.13	110.47	109.03	107.32	107.86	108.76	109.30	110.20	110.74	111.64						107.31 ~ 107.86	108.41 ~ 108.58	109.30	110.02 ~ 110.19	110.74 ~ 111.29
2021/03/29 ~ 2021/04/02	109.71	110.96	109.37	110.68	158p	陰線引け	110.96	109.37	111.61	110.03	111.61	110.03	108.13	108.75	109.72	110.34	111.30	111.92	112.89	109.53	Bull				108.15 ~ 108.75	109.36 ~ 109.54	110.34	111.13 ~ 111.32	111.92 ~ 112.53
2021/04/05 ~ 2021/04/09	110.68	110.75	109.00	109.65	175p	陰線引け	110.75	109.00	110.20	108.45	110.20	108.45	107.10	108.05	108.85	109.80	110.60	111.55	112.34	109.81	Bear				107.39 ~ 108.05	108.72 ~ 108.93	109.80	110.67 ~ 110.88	111.55 ~ 112.21

EUR/JPY										Demark						Pivot					Fibonacci Zone								
当日のOHLCLから計算される翌日の										TD Range Projection						TD pivot points													
日足	Open	High	Low	Close	値幅/日	引け形態	真の高値	真の安値	予想高値	予想安値	予想高値	予想安値	StopLoss	Support			Resistance		StopLoss	3-days AVG				Support Zone 2	Support Zone 1	BP	Resistance Zone 1	Resistance Zone 2	
													LBOP	S2	S1	PP	R1	R2	HBOP										
2021/04/05	130.12	130.26	129.84	130.13	42p	陰線引け	-	-					129.47	129.65	129.89	130.08	130.31	130.50	130.73						129.49 ~ 129.65	129.81 ~ 129.86	130.08	130.29 ~ 130.34	130.50 ~ 130.66
2021/04/06	130.13	130.56	129.82	130.33	75p	陰線引け	130.56	129.82	130.82	130.08	130.82	130.08	129.17	129.49	129.91	130.24	130.66	130.98	131.41						129.21 ~ 129.49	129.78 ~ 129.86	130.24	130.61 ~ 130.70	130.98 ~ 131.27
2021/04/07	130.33	130.69	130.15	130.38	54p	陰線引け	130.69	130.15	130.80	130.27	130.80	130.27	129.59	129.87	130.13	130.41	130.66	130.94	131.20	130.24	Bull				129.66 ~ 129.87	130.07 ~ 130.14	130.41	130.67 ~ 130.74	130.94 ~ 131.15
2021/04/08	130.38	130.48	129.58	130.20	90p	陰線引け	130.48	129.58	130.34	129.44	130.34	129.44	128.79	129.19	129.69	130.08	130.59	130.98	131.49	130.24	Bull				128.84 ~ 129.19	129.53 ~ 129.64	130.08	130.53 ~ 130.64	130.98 ~ 131.33
2021/04/09	130.20	130.55	130.06	130.52	50p	陰線引け	130.55	130.06	130.78	130.29	130.78	130.29	129.70	129.88	130.20	130.37	130.69	130.87	131.19	130.29	Bull				129.69 ~ 129.88	130.07 ~ 130.13	130.37	130.62 ~ 130.68	130.87 ~ 131.06
週足	Open	High	Low	Close	値幅/週	引け形態	真の高値	真の安値	予想高値	予想安値	予想高値	予想安値	LBOP	S2	S1	PP	R1	R2	HBOP						Support Zone 2	Support Zone 1	BP	Resistance Zone 1	Resistance Zone 2
2021/03/15 ~ 2021/03/19	130.34	130.66	129.32	129.62	134p	陰線引け	-	-					127.73	128.53	129.07	129.87	130.41	131.21	131.75						128.01 ~ 128.53	129.04 ~ 129.20	129.87	130.54 ~ 130.70	131.21 ~ 131.72
2021/03/22 ~ 2021/03/26	129.40	129.94	128.29	129.32	165p	陰線引け	129.94	128.29	129.63	129.00	129.63	129.00	126.78	127.53	128.42	129.18	130.07	130.83	131.72						126.90 ~ 127.53	128.16 ~ 128.36	129.18	130.01 ~ 130.20	130.83 ~ 131.46
2021/03/29 ~ 2021/04/02	129.38	130.33	128.83	130.15	149p	陰線引け	130.33	128.83	130.98	129.49	130.98	129.49	127.72	128.27	129.21	129.77	130.71	131.26	132.20	129.61	Bull				127.70 ~ 128.27	128.84 ~ 129.02	129.77	130.52 ~ 130.69	131.26 ~ 131.83
2021/04/05 ~ 2021/04/09	130.12	130.69	129.58	130.52	111p	陰線引け	130.69	129.58	131.15	130.05	131.15	130.05	128.73	129.15	129.83	130.26	130.94	131.37	132.05	129.74	Bull				128.73 ~ 129.15	129.58 ~ 129.71	130.26	130.81 ~ 130.94	131.37 ~ 131.79

EUR/USD										Demark						Pivot					Fibonacci Zone								
当日のOHLCLから計算される翌日の										TD Range Projection						TD pivot points													
日足	Open	High	Low	Close	値幅/日	引け形態	真の高値	真の安値	予想高値	予想安値	予想高値	予想安値	StopLoss	Support			Resistance		StopLoss	3-days AVG				Support Zone 2	Support Zone 1	BP	Resistance Zone 1	Resistance Zone 2	
													LBOP	S2	S1	PP	R1	R2	HBOP										
2021/04/05	1.1756	1.1820	1.1738	1.1814	81p	陰線引け	-	-					1.1680	1.1709	1.1761	1.1790	1.1843	1.1872	1.1924						1.1678 ~ 1.1709	1.1740 ~ 1.1750	1.1790	1.1831 ~ 1.1841	1.1872 ~ 1.1903
2021/04/06	1.1814	1.1878	1.1796	1.1872	82p	陰線引け	1.1878	1.1796	1.1916	1.1834	1.1916	1.1834	1.1737	1.1766	1.1819	1.1848	1.1901	1.1931	1.1984						1.1735 ~ 1.1766	1.1798 ~ 1.1807	1.1848	1.1890 ~ 1.1899	1.1931 ~ 1.1962
2021/04/07	1.1872	1.1915	1.1861	1.1870	53p	陰線引け	1.1915	1.1861	1.1892	1.1839	1.1892	1.1839	1.1795	1.1828	1.1849	1.1882	1.1902	1.1935	1.1956	1.1840	Bull				1.1808 ~ 1.1828	1.1849 ~ 1.1855	1.1882	1.1908 ~ 1.1915	1.1935 ~ 1.1956
2021/04/08	1.1870	1.1927	1.1861	1.1915	66p	陰線引け	1.1927	1.1861	1.1955	1.1888	1.1955	1.1888	1.1809	1.1835	1.1875	1.1901	1.1941	1.1968	1.2008	1.1877	Bull				1.1809 ~ 1.1835	1.1860 ~ 1.1868	1.1901	1.1934 ~ 1.1942	1.1968 ~ 1.1993
2021/04/09	1.1916	1.1920	1.1867	1.1903	53p	陰線引け	1.1920	1.1867	1.1912	1.1859	1.1912	1.1859	1.1821	1.1844	1.1874	1.1897	1.1926	1.1950	1.1979	1.1893	Bull				1.1824 ~ 1.1844	1.1864 ~ 1.1870	1.1897	1.1923 ~ 1.1930	1.1950 ~ 1.1970
週足	Open	High	Low	Close	値幅/週	引け形態	真の高値	真の安値	予想高値	予想安値	予想高値	予想安値	LBOP	S2	S1	PP	R1	R2	HBOP						Support Zone 2	Support Zone 1	BP	Resistance Zone 1	Resistance Zone 2
2021/03/15 ~ 2021/03/19	1.1948	1.1989	1.1874	1.1905	115p	陰線引け	-	-					1.1742	1.1808	1.1856	1.1923	1.1971	1.2037	1.2086						1.1764 ~ 1.1808	1.1852 ~ 1.1865	1.1923	1.1980 ~ 1.1993	1.2037 ~ 1.2081
2021/03/22 ~ 2021/03/26	1.1885	1.1947	1.1762	1.1793	185p	陰線引け	1.1947	1.1793	1.1870	1.1716	1.1870	1.1685	1.1536	1.1649	1.1721	1.1834	1.1906	1.2019	1.2091						1.1579 ~ 1.1649	1.1720 ~ 1.1742	1.1834	1.1926 ~ 1.1948	1.2019 ~ 1.2089
2021/03/29 ~ 2021/04/02	1.1793	1.1794	1.1704	1.1759	90p	陰線引け	1.1794	1.1704	1.1776	1.1687	1.1776	1.1687	1.1621	1.1663	1.1711	1.1752	1.1801	1.1842	1.1890	1.1836	Bull				1.1628 ~ 1.1663	1.1697 ~ 1.1708	1.1752	1.1797 ~ 1.1808	1.1842 ~ 1.1876
2021/04/05 ~ 2021/04/09	1.1756	1.1927	1.1738	1.1903	189p	陰線引け	1.1927	1.1738	1.2010	1.1821	1.2010	1.1821	1.1596	1.1667	1.1785	1.1856	1.1974	1.2046	1.2164	1.1814	Bull				1.1595 ~ 1.1667	1.1739 ~ 1.1762	1.1856	1.1951 ~ 1.1973	1.2046 ~ 1.2118

GBP/JPY									
---------	--	--	--	--	--	--	--	--	--

# IMM扱い8通貨/ダウ/日経/金/オイル/主要クロス円の過去5日及び過去5週の4本値

AUDUSD					CADUSD					CHFUSD				
Date	Open	High	Low	Close	Date	Open	High	Low	Close	Date	Open	High	Low	Close
2021/04/09	0.7652	0.7661	0.7588	0.7627	2021/04/09	0.7960	0.7983	0.7930	0.7981	2021/04/09	1.0818	1.0826	1.0774	1.0814
2021/04/08	0.7610	0.7660	0.7603	0.7652	2021/04/08	0.7929	0.7963	0.7920	0.7960	2021/04/08	1.0761	1.0831	1.0750	1.0818
2021/04/07	0.7662	0.7677	0.7601	0.7610	2021/04/07	0.7956	0.7958	0.7915	0.7928	2021/04/07	1.0736	1.0790	1.0735	1.0760
2021/04/06	0.7652	0.7668	0.7606	0.7662	2021/04/06	0.7984	0.7989	0.7947	0.7955	2021/04/06	1.0682	1.0750	1.0643	1.0736
2021/04/05	0.7604	0.7661	0.7599	0.7652	2021/04/05	0.7944	0.7999	0.7940	0.7982	2021/04/05	1.0610	1.0691	1.0594	1.0682

CNYUSD					EURUSD					GBPUSD				
Date	Open	High	Low	Close	Date	Open	High	Low	Close	Date	Open	High	Low	Close
2021/04/09	0.1525	0.1527	0.1522	0.1523	2021/04/09	1.1916	1.1920	1.1867	1.1903	2021/04/09	1.3735	1.3751	1.3671	1.3709
2021/04/08	0.1526	0.1527	0.1524	0.1525	2021/04/08	1.1870	1.1927	1.1861	1.1915	2021/04/08	1.3739	1.3783	1.3719	1.3735
2021/04/07	0.1528	0.1529	0.1526	0.1527	2021/04/07	1.1872	1.1915	1.1861	1.1870	2021/04/07	1.3823	1.3840	1.3725	1.3739
2021/04/06	0.1525	0.1526	0.1523	0.1525	2021/04/06	1.1814	1.1878	1.1796	1.1872	2021/04/06	1.3909	1.3919	1.3803	1.3824
2021/04/05	0.1522	0.1522	0.1519	0.1521	2021/04/05	1.1756	1.1820	1.1738	1.1814	2021/04/05	1.3823	1.3914	1.3814	1.3908

JPYUSD					MXNUSD					NZDUSD				
Date	Open	High	Low	Close	Date	Open	High	Low	Close	Date	Open	High	Low	Close
2021/04/09	0.9152	0.9156	0.9094	0.9120	2021/04/09	4.9796	4.9796	4.9448	4.9611	2021/04/09	0.7058	0.7066	0.7010	0.7044
2021/04/08	0.9104	0.9174	0.9099	0.9152	2021/04/08	4.9484	4.9833	4.9436	4.9796	2021/04/08	0.7011	0.7062	0.7004	0.7058
2021/04/07	0.9109	0.9126	0.9096	0.9104	2021/04/07	4.9596	4.9624	4.9375	4.9484	2021/04/07	0.7059	0.7069	0.6997	0.7011
2021/04/06	0.9079	0.9118	0.9046	0.9109	2021/04/06	4.9216	4.9640	4.9071	4.9596	2021/04/06	0.7059	0.7070	0.7008	0.7060
2021/04/05	0.9035	0.9094	0.9029	0.9078	2021/04/05	4.9294	4.9423	4.9071	4.9216	2021/04/05	0.7024	0.7070	0.7016	0.7059

Nikkei 225 - Japan (NIX)					出来高	
Date	Open	High	Low	Close	(ドル建て終値)	出来高
2021/04/09	29865.53	30062.38	29768.06	29768.06	271.49	271
2021/04/08	29675.88	29744.79	29516.42	29708.98	271.89	271
2021/04/07	29743.48	29867.32	29523.55	29730.79	270.66	270
2021/04/06	30208.89	30208.89	29665.86	29696.63	270.51	270
2021/04/05	30084.61	30194.03	30024.25	30089.25	273.16	273
週4本値	30084.61	30208.89	29516.42	29768.06	271.49	(N225銘柄計) (東証一部全体計)

XAUUSD				
Date	Open	High	Low	Close
2021/04/09	1755.65	1757.39	1731.41	1742.98
2021/04/08	1737.90	1758.71	1733.24	1755.60
2021/04/07	1743.05	1744.43	1730.76	1737.70
2021/04/06	1728.60	1745.48	1727.30	1743.30
2021/04/05	1728.60	1733.56	1721.36	1728.33
週4本値	1728.60	1758.71	1721.36	1742.98

Dow Jones Industrial - USA (DJIA)					出来高
Date	Open	High	Low	Close	出来高
2021/04/09	33526.19	33810.87	33526.19	33800.60	316410000
2021/04/08	33469.89	33506.80	33342.64	33503.57	304040000
2021/04/07	33444.98	33521.76	33347.96	33446.26	273440000
2021/04/06	33500.02	33544.79	33380.43	33430.24	297940000
2021/04/05	33222.38	33617.95	33222.38	33527.19	344270000
週4本値	33222.38	33810.87	33222.38	33800.60	

Historical Data by



Arrangement by



Crude Light Oil						出来高
Date	Open	High	Low	Close	出来高	
2021/04/09	59.76	59.95	59.10	59.32	921110	
2021/04/08	59.52	59.93	58.82	59.60	1099925	
2021/04/07	59.26	60.04	58.12	59.77	1140236	
2021/04/06	58.80	60.90	58.62	59.33	1017912	
2021/04/05	61.50	61.50	57.63	58.65	999951	
週4本値	61.50	61.50	57.63	59.32		

USDJPY					EURJPY					GBPJPY				
日付	始値	高値	安値	終値	日付	始値	高値	安値	終値	日付	始値	高値	安値	終値
2021/04/09	109.27	109.96	109.22	109.65	2021/04/09	130.20	130.55	130.06	130.52	2021/04/09	150.08	150.93	149.60	150.32
2021/04/08	109.84	109.90	109.00	109.27	2021/04/08	130.38	130.48	129.58	130.20	2021/04/08	150.91	151.09	149.89	150.08
2021/04/07	109.78	109.94	109.58	109.85	2021/04/07	130.33	130.69	130.15	130.38	2021/04/07	151.75	152.07	150.66	150.92
2021/04/06	110.15	110.55	109.67	109.78	2021/04/06	130.13	130.56	129.82	130.33	2021/04/06	153.21	153.42	151.64	151.76
2021/04/05	110.68	110.75	109.96	110.15	2021/04/05	130.12	130.26	129.84	130.13	2021/04/05	152.99	153.37	152.89	153.20

USDJPY Weekly					EURJPY Weekly					GBPJPY Weekly				
日付	始値	高値	安値	終値	日付	始値	高値	安値	終値	日付	始値	高値	安値	終値
2021/04/09	110.68	110.75	109.00	109.65	2021/04/09	130.12	130.69	129.58	130.52	2021/04/09	152.99	153.42	149.60	150.32
2021/04/02	109.71	110.96	109.37	110.68	2021/04/02	129.38	130.33	128.83	130.15	2021/04/02	151.28	153.21	150.59	153.00
2021/03/26	108.88	109.85	108.41	109.66	2021/03/26	129.40	129.94	128.29	129.32	2021/03/26	150.68	151.54	148.53	151.29
2021/03/19	109.09	109.36	108.61	108.88	2021/03/19	130.34	130.66	129.32	129.62	2021/03/19	151.89	152.55	150.58	150.96
2021/03/12	108.38	109.23	108.31	109.01	2021/03/12	129.19	130.39	128.78	130.39	2021/03/12	150.02	152.24	149.69	151.84

# 先週のIMM取り扱い対ドル8通貨チャート

\* 赤点線は適最高値/青天線は適最低値、BB中心線はSMA21

2021/04/05 ~ 2021/04/09

Chart by OANDA Japan MetaTrader4



Pivot Maker Ver 3.0 by FX\_勝てば官軍?

<http://fx.najirane.com>